2014 School Age Health at a Glance

Stockport has 40,000 residents aged 5-16



Stockport JSNA

joint strategic needs assessment

Childhood Mortality

(DSR per 100,000 aged 1-17)



.9 in 2011-13



11.9 in England 17.9 in 2001-03

Number of deaths 17 in 2011-13

33 in 2001-03

Excess weight (children measured overweight or obese)

Reception



18.6% 2014-15



21.1% 2013-14



21.9% in England

Year 6



29.8% 2014-15




30.2% 2013-14



33.2% in England

HPV vaccine uptake

Stockport girls aged 12-13



Received all 3 doses



Education



58.3% of pupils achieve 5 A*-C grades (inc Eng & Maths)



from 65.8% in 2012-13



56.8% England rate

(all figures state funded sector only)

% of pupils attending good or outstanding schools



93% Primary schools 82% Secondary schools



87% Primary 2012-13 72% Secondary 2012-13

82% Primary pupils in England 71% Secondary pupils in England

Children in need (as at 31-Mar-15)



273.8 per 10,000 children

36% abuse or neglect 42% family dysfunction

337.3 England rate

Under 16 conceptions



5.1 rate per 1,000 72.0% result in abortion

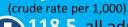


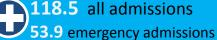
from 6.0 in 2012



to 4.8 in England

Hospital admissions







- 23% injuries/poisonings
- 20% III defined conditions
- 14% respiratory



14.3 Admissions for

injuries (age 0-14) 11.2 England rate

Decayed, missing or filled teeth (d₃mft)



0.63 average number of d₃mft per 5 year old



0.94 England average



23.7% with decay experience

27.9% England average

Long term conditions



2,600 asthma



1,000 history of fall



500 anxiety



400 autism

Lifestyles by age 15



7.1% current smokers



16.5% were drunk in the past month



51.7% eat 5 a Day



13.6% physically active